
EMOJICE Nultiplication Puzzle



This cuteness in this pack would not be possible without





THANK YOU FOR DOWNLOADING!

Positive feedback is appreciated and earns you credits!!

LET'S KEEP IN TOUCH!

Like my store to stay updated on new products and sales! Check out my blog at <u>www.RockandTeach.blogspot.com</u> or find me on <u>Facebook</u> and <u>Instagram</u>!

LOOKING FOR MORE EMOJIS? Check out my EMOJI Reading Response packs!

The full set includes 17 graphic organizers for students to demonstrate their reading comprehension. CLICK HERE!



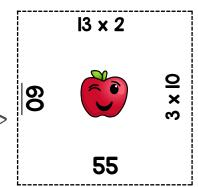
EMOJI Name_____ Date _____ Date _____

	l x 8									
ភ		12 × 5								
	25									
							8 x 8			
								10		
						Ч5		2 × 5		
							I 6			
				£ x 8						
			9		× 2					
				37						
				37						

©RockandTeach by Katie Texas www.RockandTeach.blogspot.com

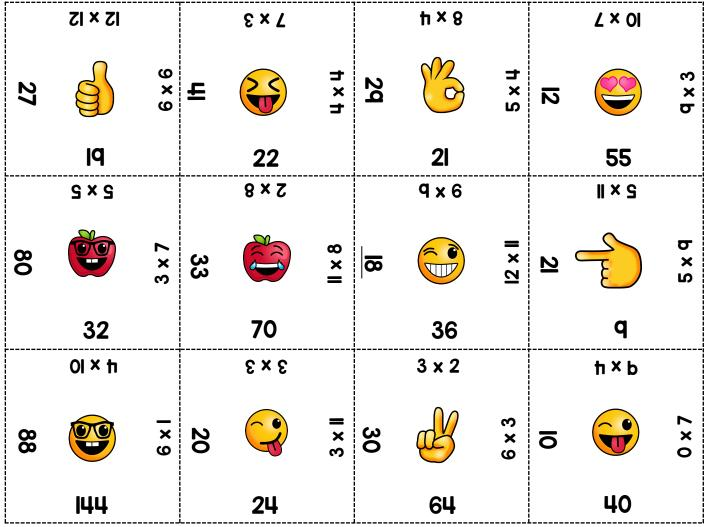
DIRECTIONS:

 Cut out the example square. Practice matching the product on the left side (60) to the correct expression (12 x 5) on the puzzle page.



HELPFUL HINT:

- Don't glue anything down until you have placed ALL your squares on the puzzle!



©RockandTeach by Katie Texas www.RockandTeach.blogspot.com

ANSWER KEY

The easiest way to check this page is by looking at the order of the Emoji images!

	I x 8			13 x 2			3 x 2			9 x 6	
ល	•	12 × 5	60		3 × 10	30	ł	6 × 3	8		12 × 11
	25			55			64			36	
	2 × 2			II × S			8 x 8			ħ×b	
80		3 × 7	2	-	5 × 9	£		2 × 5	ō		0 × 7
	32			q			I6			40	
	μ×8			5 × 5			8 x 2			0l×ħ	
2q	Co	5 x 4	20		3 × II	33		II × 8	88		6 x l
	21			24			70			144	
	۲ × ۶			£ × 8			7 × 01			12 × 12	
£		μ×μ	0		I × 12	2		<mark>9 ×</mark> 3	27	9	6 × 6
	22			37			55			PI	

©RockandTeach by Katie Texas www.RockandTeach.blogspot.com